







## SEARCHEURA SUPERIER

#### Don't open any envelopes yet.







## SEARCH FOR A Superhero









#### Signals.fun Andle.quest Omysteryleague









#### Alter ego (first and last name)

#### Home constellation



. .









. . . . .

1.1

# 4 main envelopes

# Each reveals a message

# Each message is an instruction


# Call over a supervisor when you're ready to do what it says

# Final envelope

## Determines the winner

# TALK to each other LISTEN for quieter voices READ everything

# Stay tuned to these screens for hints



Questions?

## OPEN ENVELOPE 1 First hints will appear in a few minutes.

### **PART A** The prices are useful, but not for ordering.

## PART A Sort by superhero name. Then use the prices to extract a letter from the alphabet.

#### PART B

# The example shows **May Phan**, with the inserted word "or". Who runs a town? What do you call an abandoned child?

### **PREVIOUSLY: PART A** Sort by superhero name, and use the prices to extract a letter from the alphabet.

## PART B May Phan's clue yields MAYOR & ORPHAN. That's why the overlapping word is <u>OR</u>.

Runs a town: MAY-OR An abandoned child: OR-PHAN



## **PART B: SPELLING** The new words may have a different spellings than the word that fills in the blanks. Anne Jurry $\rightarrow$ AN-SWER & SUR-GERY $\rightarrow$ SIR

### PREVIOUSLY May Phan's clue yields MAYOR & ORPHAN. The overlapping word is <u>OR</u>.

#### PART B

## Match the new words with the comics publishers.

#### PREVIOUSLY

The new words may have a different spellings than the word that fills in the blanks. Anne Jurry  $\rightarrow$  AN-SWER & SUR-GERY  $\rightarrow$  SIR

### MELLO! **Anne Jurry** SIR



MICS

VIGHT'



PART B: DOTS **Can Tonne** has **2** dots (••), so extract the **2nd** letter of the Super's name: 2 dots  $\rightarrow$  2nd letter of AGENT TICKTOCK  $\rightarrow$  G **G** is first letter of your message. Write it down in the first blank.

#### PREVIOUSLY

The new words may have a different spellings than the word in the blanks.

Anne Jurry → AN-SWER & SUR-GERY → SIR

Match the new words with the comics publishers.

SIR → Knight's Title Comics (Early Byrd)



PART B Ban "JOE" Cur  $\rightarrow$  Banjo / Joker Bax "PIN" Uckle → Backspin / Pinnacle Can "NEW" Tonne → Canoe / Newton Phil "UP" Perkut → Fill-up / Uppercut Thor "KNEE" Wrest → Thorny / Nearest Vinda "LOO" Minos → Vindaloo / Luminous Warf "AIR" Rose  $\rightarrow$  Warfare / Arrows

Don't forget to write an alter ego name (e.g. **Can Tonne**) on the back of each superhero card!



#### PART C

Look at all parts of the covers. Walk around the table and view cards from another angle. You won't need to guess.

**PREVIOUSLY: PART B** Can "NEW" Tonne  $\rightarrow$  Canoe / Newton  $2 \operatorname{dots}(\bullet \bullet) \rightarrow \operatorname{G} \operatorname{from} A \operatorname{G} \operatorname{ENT} \operatorname{TICKTOCK}$ Write G in the first blank (since AGENT TICKTOCK appears first alphabetically)


Don't forget to write an alter ego name (e.g. Can Tonne) on the back of each superhero card!

#### PART C

Look at negative spaces. Walk around the table and view covers from another angle. You won't need to guess. You'll know when you have a correct match. You need to match shapes.











**PART C: INTERPRETING MESSAGE** Look for two familiar shapes in each cover.

Don't forget to write a constellation name (e.g. **Osmic**) on the back of each superhero card!





Look for two familiar shapes in each cover. Then turn to the constellation and follow the instruction.

Don't forget to write a constellation name (e.g. **Osmic**) on the back of each superhero card!

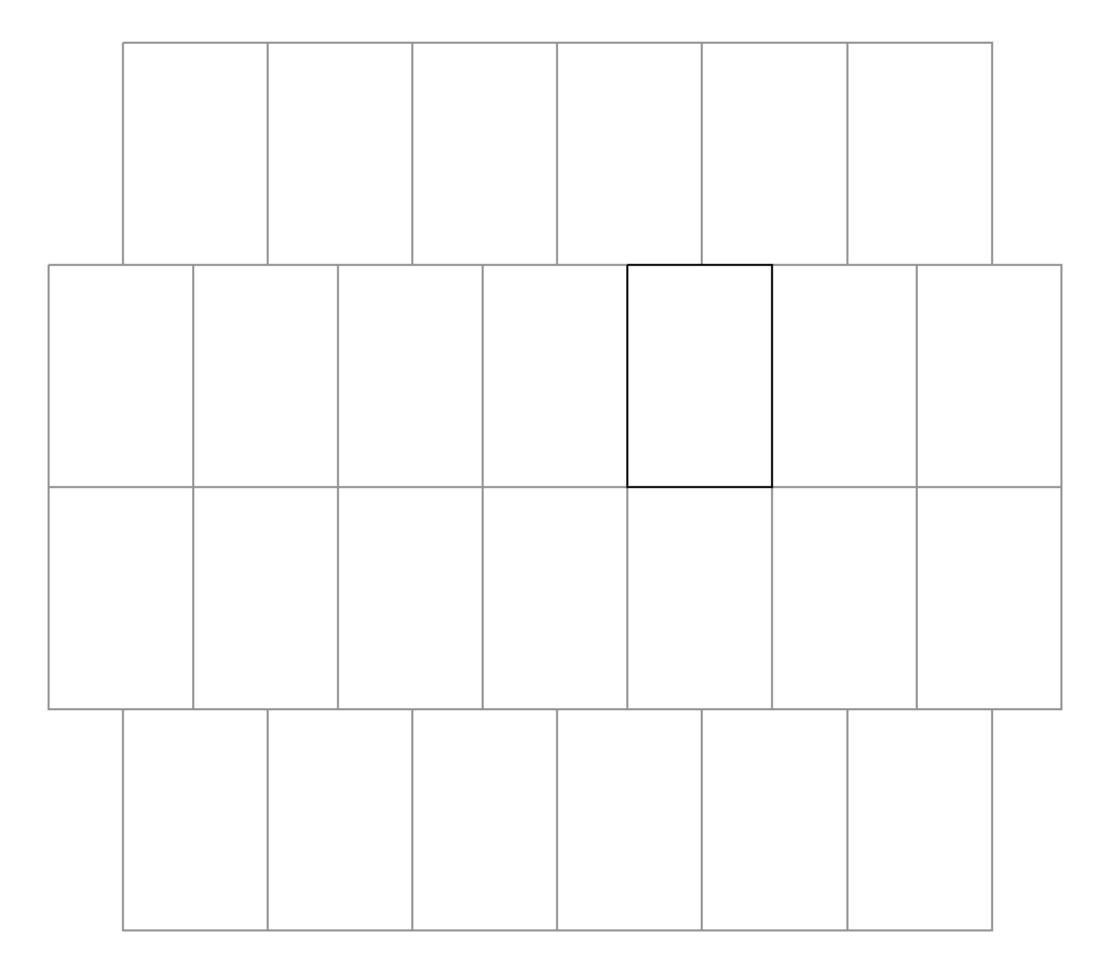


PART C: MESSAGE Look for two star shapes somewhere on each cover. On the matching constellation, draw a line between those two shapes. Once that's all done, consider all the constellations' backgrounds.





#### Then arrange cards in this pattern, using backgrounds:






#### Arrange cards in this pattern, using backgrounds as jigsaw:

L						-	

PART D Some of these taglines are weirdly worded — and usually the weirdest word has the hidden body part.



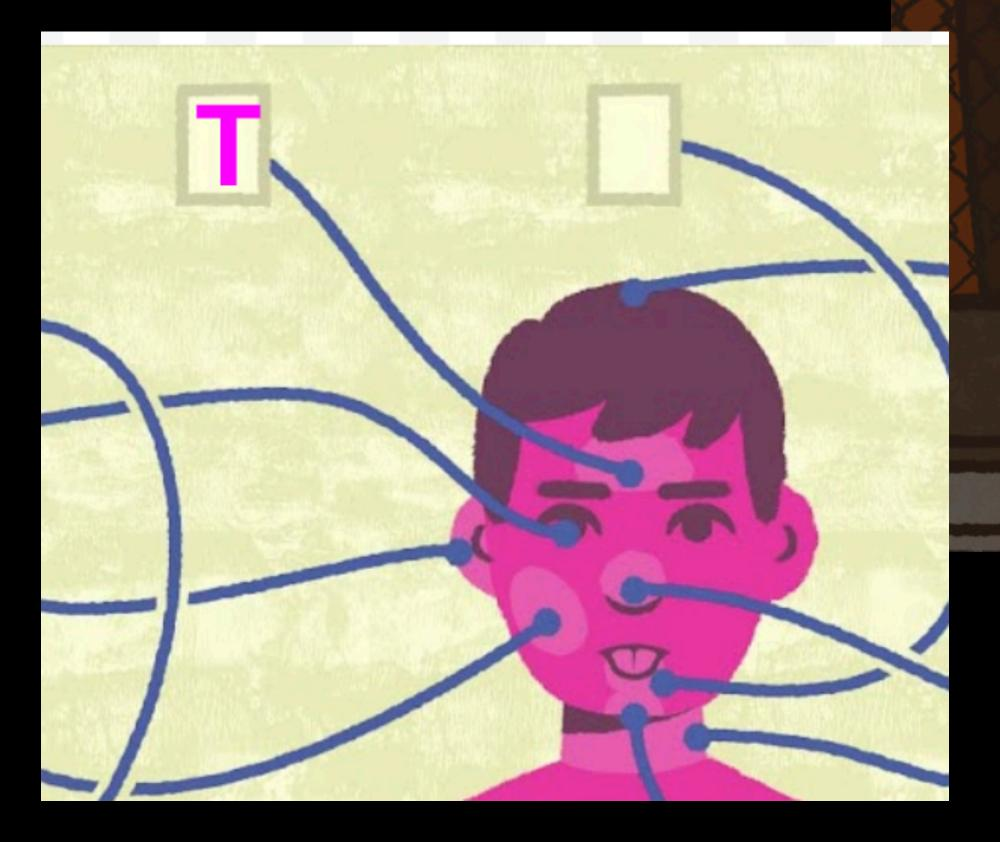
#### PART D

Some of these taglines are weirdly worded and usually the weirdest word has the hidden body part.

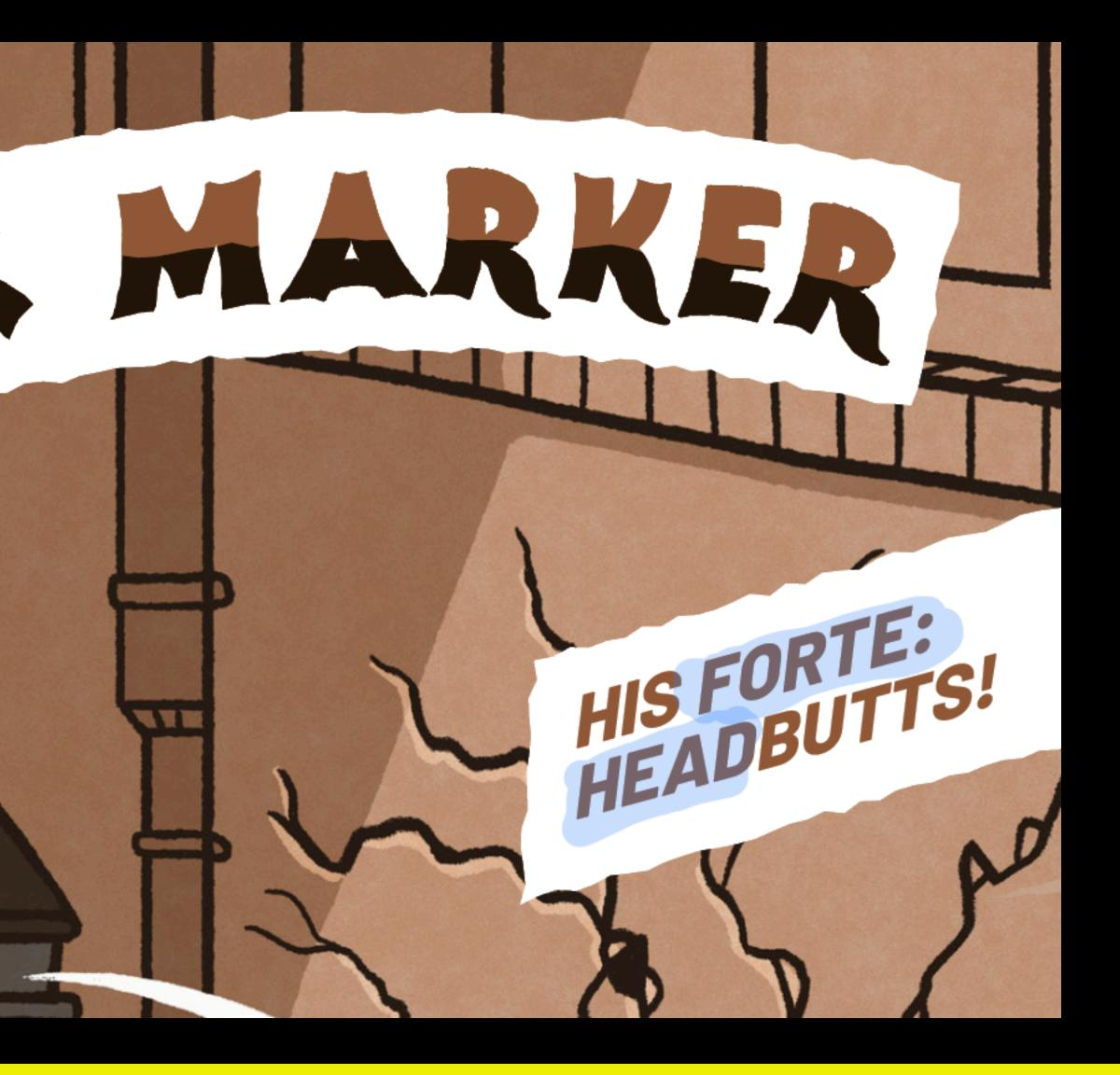
For most you'll have to read across the spaces.



#### FOR(T)EHEAD means put T in box connected to the FOREHEAD.




Don't forget to write a weakness (e.g. **Forehead**) on the back of each superhero card!





#### **X Marker:** ...FOR(T)E HEAD... $\rightarrow$ Put T in box connected to the forehead.



Don't forget to write a weakness (e.g. **Forehead**) on the back of each superhero card!



## Thanks for playing! signals.fun in <u>raddle.quet</u> omysteryleague



